





Energy recovery component is certified by AHRI to AHRI Standard 1060. Actual performance in packaged equipment, may year.

NU1600ERV PRODUCT INFORMATION SHEET

CORE

Enthalpy crossflow core. 2 sections.

Nu-Air part #50571 x 2.

Dimensions: 24"L x 24"W x 28"H.

ELECTRICAL

208-230 Volt, 60Hz. Single point power connection. Unit FLA: 13 Amps MCA: 16.3 Amps MOCP: 25 Amps Factory installed disconnect available upon request.

MOTORS

2 x 1HP 2 speed PSC motors. 1075 RPM. Nu-Air Part #50590.

BLOWERS

2 x DWDI direct drive blowers. Nu-Air Part #50122.

CABINET

The case is constructed of 22 Ga galvanized steel that is fully insulated with 1" foil faced fibreglass insulation.

Pre-painted white aluminum finish upgrade available upon request. Drain connections: 3/4"(2). Nu-Air drain fitting part #50249.

Cabinet Dimensions: $64^{\prime\prime}L\ x\ 38^{\prime\prime}H\ x\ 30^{\prime\prime}W.$

Duct connections: 20" x 10".

CONFIGURATION

Available in standard 'C' or reverse 'G' configuration. See drawings.

ELECTRONICS

Integrated microprocessor. Built in interlock contacts.

24V circuit protection with self resetting fuse.

12VDC and/or 24V connection for remote control with mechanical switch or any Nu-Air control.

DEFROST OPTIONS

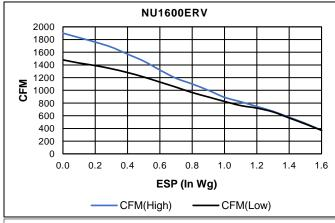
Model **NU1600FL** – Supply fan shuts down while exhaust air defrosts core. Model **NU1600DL** – Bypass damper routes indoor air to defrost core.

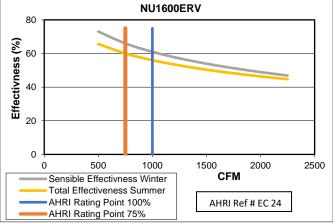
WEIGHT - 355lbs/161kg SHIPPING WEIGHT - 405lbs/183.7kg

FILTERS

2 Filters @ 12" x 24" x 1" & 2 Filters @ 16" x 24" x 1". 1" pleated MERV8 filters in supply and exhaust airstreams. MERV13 filter upgrade available upon request. Dirty filter contacts available upon request.

<u>Filter</u>	<u>Type</u>	Part #'s	<u>Qty</u>
MERV8	1" Pleated	50016 & 50410	2 Each
MERV13	1" Pleated	50809 & 50808	2 Each





CONTROL OPTIONS

12 VDC controls available

Lumina (NAV-561) - Digital wall mounted control c/w Dehumidistat, timer functions & filter change indicator

 $\textbf{ESM1} - \mathsf{Off/Standby/Lo/Hi}$

ESM2 - Off/Standby/Lo/20Lo-40Standby

ESM3 - Off/Standby/Lo/20Lo-40Recirculation

ESM4 - Off/Standby/Recirculation

EST1 - 20/40/60 minute push button timer

24 V controls available

Dstat-1 - Humidity control

WIN-1 – Humidity control c/w

Off/Standby/Continuous/Intermittent

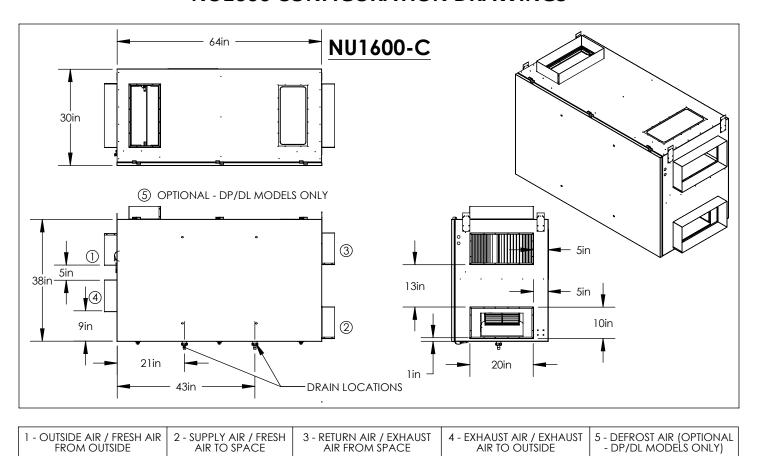
WIN-20 - 20 minute push button timer (up to 6 per unit)

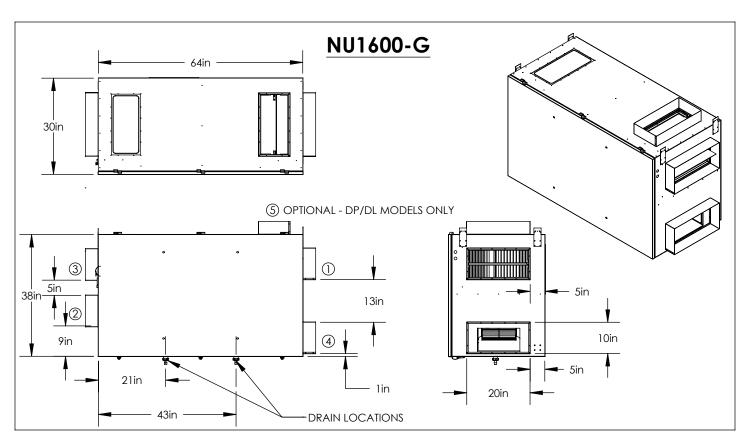
Any dry contact switch – By Others

WARRANTY - Provided installation is in accordance with instruction, 5 year warranty on the ERV core and a 2 year warranty on replacement parts.

Distributed by:			

NU1600 CONFIGURATION DRAWINGS





In the interest of product improvement, Nu-Air reserves the right to change specifications without notice.